#### IEC Appliance Inlet C6, Screw-on Mounting, Front or Rear Side, Solder, PCB or Quick-connect Terminal





# Description

- Panel mount :
- Screw-on mounting , Front Side
- 1 Function :
- Appliance Inlet, Pin temperature 70 °C Protection class I
- Solder / Quick Connect / PCB Terminal

#### See below: Approvals and Compliances

#### **Characteristics**

- Contact pins are turned from solid material

### References

We recommend for new applications the type

## Weblinks

pdf data sheet, html datasheet, General Product Information, Approvals, Distributor-Stock-Check, Accessories, Detailed request for product

## **Technical Data**

Ratings IEC	2.5 A / 250 VAC; 50 Hz	Appliance inlet/-outlet	C6 acc. to IEC/EN 60320-1			
Ratings UL/CSA	7 A / 125 VAC; 60 Hz		UL 60320-1, CSA C22.2 no. 60320-1			
Dielectric Strength	> 4 kVAC between L-N > 2 kVAC between L/N-PE (1 min/50 Hz)		(for cold conditions) pin-temperature 70 °C, 2.5A, Protection Class I			
Allowable Operation Tempe- rature	-25 °C to 70 °C					
IP-Protection	front side IP20 acc. to IEC 60529					
Protection against electric shock	Suitable for appliances with protection class I acc. to IEC 61140					
Material: Housing	PA6, black, UL 94V-0					

#### **Approvals and Compliances**

Detailed information on product approvals, code requirements, usage instructions and detailed test conditions can be looked up in Details about Approvals

SCHURTER products are designed for use in industrial environments. They have approvals from independent testing bodies according to national and international standards. Products with specific characteristics and requirements such as required in the automotive sector according to IATF 16949, medical technology according to ISO 13485 or in the aerospace industry can be offered exclusively with customer-specific, individual agreements by SCHURTER.

#### Approvals

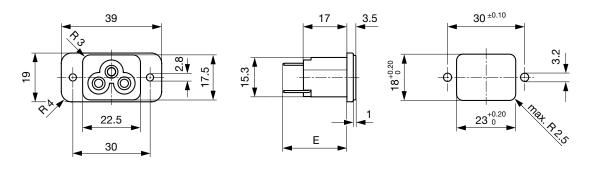
The approval mark is used by the testing authorities to certify compliance with the safety requirements placed on electronic products. Approval Reference Type: 2562

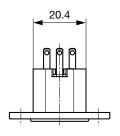
Approval Logo	Certificates	Certification Body	Description
	VDE Approvals	VDE	VDE Certificate Number: 40034393
c <b>FL</b> <sup>°</sup> us	UL Approvals	UL	UR File Number: E96454

Product standa	ards		
Product standards	s that are referenced		
Organization	Design	Standard	Description
IEC.	Designed according to	IEC/EN 60320-1	Appliance couplers for household and similar general purposes
(YL)	Designed according to	UL 60320-1	Standard for Attachment Plugs and Receptacles
CSA Group	Designed according to	CSA C22.2 no. 60320-1	General Use Receptacles, Attachment Plugs, and Similar Wiring Devices
Application sta	ndards		
Application standa	ards where the product can be used		
Organization	Design	Standard	Description
IEC.	Suitable for applications acc.	IEC/UL 62368-1	Audio/video, information and communication technology equipment - Part 1: Safety requirements
Compliances			
The product comp	olies with following Guide Lines		
Identification	Details	Initiator	Description
CE	CE declaration of conformity	SCHURTER AG	The CE marking declares that the product complies with the applicable requirements laid down in the harmonisation of Community legislation on its affixing in accordance with EU Regulation 765/2008.
UK CA	UKCA declaration of conformity	SCHURTER AG	The UKCA marking declares that the product complies with the applicable requirements laid down in the British Amendment of Regulation (EC) 765/2008.
RoHS	RoHS	SCHURTER AG	Directive RoHS 2011/65/EU, Amendment (EU) 2015/863
	China RoHS	SCHURTER AG	The law SJ / T 11363-2006 (China RoHS) has been in force since 1 March 2007. It is similar to the EU directive RoHS.
REACH	REACH	SCHURTER AG	On 1 June 2007, Regulation (EC) No 1907/2006 on the Registration, Evaluation, Authorization and Restriction of Chemicals 1 (abbreviated as "REACH") entered into force.

## **Dimensions** [mm]

Solder/quick connect terminals



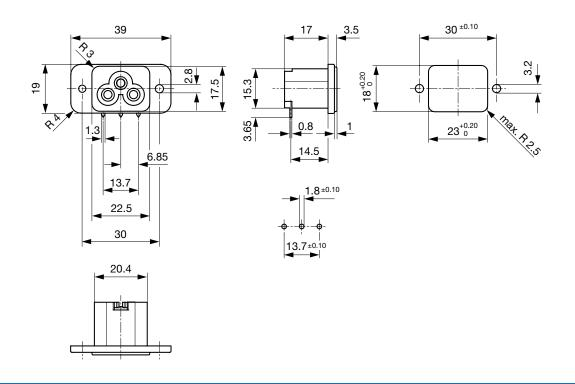


E: Solder terminals short: 18.9 mm

E: Solder terminals long: 22.6 mm

E: Quick connect terminals 2.8x0.8 mm: 24.9 mm

PCB



# Order number key

Order number key							
2 5 6 2 - X -	2	2	2	0	-	Α -	2 00
1	2	3	4			5	6 7
Vers ion						۹,	1
Appliance inlet C6					=	Х	
Terminal L						Q	2
Solder, L= 4.8mm					=	2	
PCB					=	4	
Quick Connect 2.8x0.8					=	7	
Terminal N						Q	3
Solder, L= 4.8mm					=	2	
PCB					=	4	
Quick Connect 2.8x0.8					=	7	
Terminal PE						Q	4
Solder, L= 4.8mm					=	2	
PCB					=	4	
Quick Connect 2.8x0.8					=	7	
Colour						0	5
Black					=	A	
Mounting						Q	6
Screw, Through Hole					=	2	
						_	

### **All Variants**

Standard

Customer spec. Types

Terminals L / N	Terminal Ground	Config. Code	Order Number
PCB-terminal standard (additional solder terminal)	PCB-terminal standard (additional solder terminal)	2562-X-4440-A-200	6160.0002
Solder terminals L=4.8 mm	Solder terminals L=4.8 mm	2562-X-2220-A-200	6160.0034
Quick connect terminal short (2.8 x 0.8 mm)	Quick connect terminal short (2.8 x 0.8 mm)	2562-X-7770-A-200	6160.0081

=

Q

00

7

The listed variants should be available from stock. Other versions on request www.schurter.com/contact

Availability for all products can be searched real-time: https://www.schurter.com/en/info-center/support-tools/stock-check-distributors

Packaging unit

50 Pcs