#### Indicator







PSE M30 AE RI Indicator (Lettering possible)

See below:

### **Approvals and Compliances**

## **Description**

- The indicators are available with lettering, ring illumination or area illumination
- RGB, RGY: flexible input voltage from 5 28 VDC at constant brightness
- With color combination RGB and RGY
- 7 possible colors with RGB configuration
- 3 possible colors with RGY configuration
- Can be combined with the available piezo switch variants
- Flexible wire connection

#### **Unique Selling Proposition**

- Variety of design options regarding size, colour, material and connec-
- High reliability, long lifetime
- With RGB or RGY ring illumination or area illumination

## Characteristics

- For use in harsh environments, both indoors and outdoors (see technical data)

#### References

Alternative: Other diameter

Alternative: switch normal operation:

### Weblinks

Machaniaal Data

pdf data sheet, html datasheet, General Product Information, CAD-Drawings, Product News, Detailed request for product, Microsite

### **Technical Data**

Electrical Data	
ESD-protection-classs	8 kV Class 3B
Supply Voltage	Point Illumination without series resistor
Supply Voltage RGB	5 - 28 VDC

Mechanical Data	
Mounting screw torque	2.5 Nm
Shock Protection	IK02
Climatical Data	
Operating Temperature	-40 to 85 °C
Storage Temperature	-40 to 85 °C
IP-Protection	IP67 acc. to IEC 60529, IP69K acc. to DIN 40050-9
Environmental Assessment	+55°C / 93% r.h. acc. to DIN EN 60068-2-30
Salt Spray Test (acc. to DIN 50021-SS)	24 h / 48 h / 96 h Residence Time
Material	
Housing	Aluminium anodized
Seal Ring	NBR70
Nut	Steel galvanized

### **Approvals and Compliances**

Detailed information on product approvals, code requirements, usage instructions and detailed test conditions can be looked up in Details about Approvals

SCHURTER products are designed for use in industrial environments. They have approvals from independent testing bodies according to national and international standards. Products with specific characteristics and requirements such as required in the automotive sector according to IATF 16949, medical technology according to ISO 13485 or in the aerospace industry can be offered exclusively with customer-specific, individual agreements by SCHURTER.

# **Application standards**

Application standards where the product can be used

Organization	Design	Standard	Description
<b>©</b>	Suitable for applications acc.	MIL-STD:	202F Method 107G, 202F Method 204D, 202F Method 213B, 416D Method RS103, 810E Method 501.3, 810E Method 502.3, 810E Method 507.3
VDE	Suitable for applications acc.	VDE Certificate Number:	DIN EN 61000-4-2, DIN EN 61000-4-4, DIN EN 61000-4-5
<u>IEC</u>	Suitable for applications acc.	IEC/UL 62368-1	Audio/video, information and communication technology equipment - Part 1: Safety requirements

# Compliances

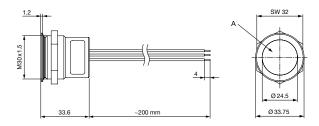
The product complies with following Guide Lines

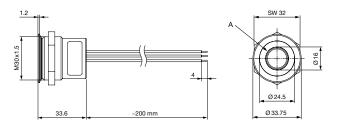
Identification	Details	Initiator	Description
ROHS	RoHS	SCHURTER AG	Directive RoHS 2011/65/EU, Amendment (EU) 2015/863
REACH	REACH	SCHURTER AG	On 1 June 2007, Regulation (EC) No 1907/2006 on the Registration, Evaluation, Authorization and Restriction of Chemicals 1 (abbreviated as "REACH") entered into force.

# Dimension [mm]

PSE AE M30 Area Illumination

# PSE AE M30 Ring Illumination



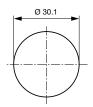


A = IIIumination Area

A = Illumination Area

# **Dimension**

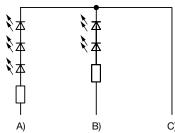
PSE M30



Drilling diagram

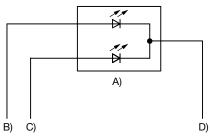
## **Diagrams**

## Ring and Area Illumination 12/24 VDC



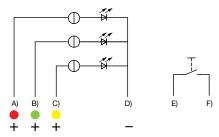
- A) Cable 1 (color of the LEDs), Supply voltage first LED group B) Cable 3 (color of the LEDs), Supply voltage second LED group
- C) Cable 2 (black), Common mass of both LED groups

## PSE AE PI



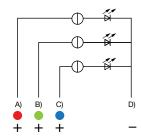
- A) Double-LED (2 colors, 3 pins) or simple LED (2 pins)
- B) Cable 1 (color 1 of the LED), Supply voltage
- C) Cable 2 (color 2 of the LED), Supply voltage
- D) Cable 3 (black), Mass

### PSE M22 / M30 RI RGY



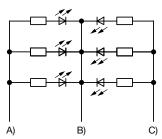
- A) Cable (color of the LED), Supply voltage
- B) Cable (color of the LED), Supply voltage
- C) Cable (color of the LED), Supply voltage
- D) Cable (black), Common mass
- E) Cable (white), Input and output MCS switch
- F) Cable (white), Input and output MCS switch

## PSE AE RGB



- A) Cable 1 (color of the LED), Supply voltage
- B) Cable 2 (color of the LED), Supply voltage
- C) Cable 3 (color of the LED), Supply voltage
- D) Cable 4 (black), Common mass

## Ring and Area Illumination 5 VDC



- A) Cable 1 (color of the LEDs), Supply voltage first LED group B) Cable 2 (black), Common mass of both LED groups
- C) Cable 3 (color of the LEDs), Supply voltage second LED group

## Illumination options for RGY

Lighting type	Active terminal A)	Active terminal B)	Active terminal C)	Resulting Color
Multicolor Singlecolor	А			Red 🛑
Multicolor Singlecolor		В		Green 🛑
Multicolor Singlecolor			С	Yellow —

## Illumination options for RGB

Lighting type	Active terminal A)	Active terminal B)	Active terminal C)	Resulting Color
Multicolor Singlecolor	Α			Red 🛑
Multicolor Singlecolor		В		Green 🛑
Multicolor Singlecolor			С	Blue
Multicolor RGB Additive 2	Α	В		Yellow —
Multicolor RGB Additive 2	Α		С	Magenta 🛑
Multicolor RGB Additive 2		В	С	Cyan 🔵
Multicolor RGB Additive 3	Α	В	С	White 🔘

## **Point Illumination**

Operating Data	Forward Current max.	Forward Voltage at 10 mA	Forward Voltage max.		
LED red	25 mA	2.1 VDC	2.5 VDC		
LED green	25 mA	2.05 VDC	2.5 VDC		
LED yellow	30 mA	2.0 VDC	2.5 VDC		
Attentioin: Point illuminated Indicators are deliverd without series resistor.					

## **All Variants**

Mounting Diameter [mm]	Terminal	Housing Material, Torsion Protection	Colour of Housing	Surface Finish	Shock Pro- tection	Illumination, LED	Config. Code	Order Number
30	Flexible wire con- nection	Aluminium ano- dized ,no	nature	E	IK02	Area illumination, red / green, 24 VDC	PSE M 30 AE	1241.3532
30	Flexible wire con- nection	Aluminium ano- dized ,no	nature	Е	IK02	Area illumination, RGB, 5 - 28 VDC	PSE M 30 AE	1241.3671
30	Flexible wire con- nection	Aluminium ano- dized ,no	nature	E	IK02	Area illumination, RGY, 5 - 28 VDC	PSE M 30 AE	1241.3672

Legende: Type: PSE

AE = Indicator RU = PI = Point Illumination

RI = Ring Illumination

Al = Area Illumination

Alu=Aluminium

ES = Stainless stee

IF = Finger guidance E = without finger guidance

Nut with gasket are enclosed in the box.

Other mounting diameters, materials, colors, connections, supply voltages possible available on request. Special materials e.g. Marine grade stainless steel for use in salt and chlorinated environment on request.

5 VDC and 12 VDC RI variants on request (MOQ 500 pieces)

Availability for all products can be searched real-time: https://www.schurter.com/en/info-center/support-tools/stock-check-distributors

# Packaging unit





- Indicator elements in ESD safe packaging
- Screw nuts and sealing rings in a bag (enclosed in the box)

## **Accessories**

Description



Power\_Supply Power Supply IP42 for LED- and Illumination applications indoor 90~264 VAC => 24 VDC 0.34 A 8 W